

THE **IRONHEART FANILY**



The Ironheart family is our flagship range: encapsulating everything we know about cooking and heating in one beautifully simple stove. These versatile wood fired cook stoves offer a large clear view of the flames in the firebox and provide a dependable source of heat and sustenance.

Its timeless design and simple styling reflect a state of the art piece of quality British engineering incorporating more than 160 years of ESSE cooking stove design and innovation.

Hand-made in Britain by a team of dedicated craftsmen with decades of experience, Ironheart cook stoves combine tradition and practicality. The durable exterior conceals super-efficient clean-burn technology that extracts maximum energy from the combustion process and stores heat for many hours after lighting.

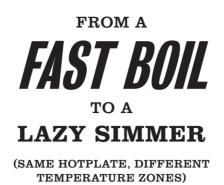
Providing years of faithful service, our Ironheart cooking stoves are engineered to exacting standards that ensure they can be relied upon to provide a constant source of warmth and comfort.

ESSE cooking stoves have a loyal following around the world: from Alpine ski chalets to the Australian outback, the Ironheart's unique combination of durable British design and dependable performance adds a touch of style and luxury to even the most out of the way country cottages or rural retreat.









A COOKER TO GET FIRED UP









DIRECT TO HOB

Sizzle, steam, toast, braise, boil and fry. An ESSE hotplate offers multiple cooking methods. A heavy based pan or griddle can be heated on the hob. Searing, chargrilling or toasting can take place directly on the hotplate, and the dome design of the ESSE bolster lids creates a steam environment.

Hotplates are graduated temperature surfaces with the most concentrated heat always centred above the firebox.



Savour the exceptional flavours of wood fired cooking. The ESSE Ironheart range includes shelved firebricks and a rack for cooking in your firebox.

As your flame subsides to glowing embers, consider the wood fired flavours you can bring to your dishes. The glazed door allows sight of food during cooking.

You too can achieve that classic restaurant chargrill bar mark.



ROAST IN THE OVEN

Maximise the energy created by your wood fired stove. For Ironheart and Bakeheart the heat generated in your firebox is transferred to an oven. The ovens are designed deeper than they are wide to minimise heat loss upon opening the oven door. This creates the perfect surround heat baking or roasting environment.


The oven incorporates an ESSE thermo-dial. With regulation of your fire you can cook at ESSE dial guide COOK (100-120°C) through to ESSE dial guide VERY HOT (260°C).

Variable shelf positions and the ability to cook direct to the oven floor grant further oven capacity and versatility.















QUALITY BRITISH BRITISH ENCINEERING

Made in Britain since 1854, ESSE continues to be a pioneer of clean burning, energy efficient heating and cooking stove design. Our beautifully hand crafted cookers are the choice of credited chefs and hosts worldwide for lavish dining and entertaining.

Florence Nightingale would use no other brand at her field hospital in Balaclava while Sir Ernest Shackleton relied on an ESSE stove on his Antarctic expeditions.

IRONHEART AT THE HEART OF YOUR HOME





IAMAMAN

THE IRONHEART









IRONHEART is a stove and a range cooker in one, combining the best of our two main product lines. With a powerful 9.7kW heat output and plenty of room to bake, boil, roast and braise, cooking and heating come together in one robust cook stove for your home.

Unlike our traditional range cookers, which are designed to contain heat, the Ironheart has convection panels that radiate warmth like a wood-burning stove.

The large firebox can burn logs of up to 500mm (19½ inch). And, you'll enjoy watching the flames leap and flicker through the large clear glass window, a pictureperfect view.

The Ironheart is equipped to bring out the very best in creative cooks – so no wonder it's become a firm favourite with head chef Gill Meller and his team at River Cottage HQ.

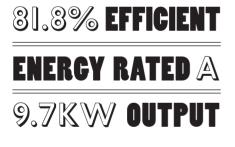
The oven has a 47-litre capacity and you can also cook over direct heat in the firebox, while the 'dog-bone' cast iron hotplate will comfortably accommodate up to six pans.

An optional 'hostess shelf' has been designed to fit to the side of the Ironheart to extend the top and give an additional preparation space or will fit a standard, off the shelf, domino hob.

CAST IRON HOTPLATE

325mmø x2 675mm







PERFECT FOR HEATING

> WITH A LARGE VIEW OF THE FIRE

PERFECT For Eatinc

CAPACIOUS OVENS AND EXPANSIVE HOB TOP EQUIPPED TO FEED THE FAMILY <u>JUST</u> ADD HOT WATER!

(ALSO AVAILABLE WITH A HOT WATER BOILER)

IRON CAST ENGINEERED TO LAST The new Bakeheart is an elegantly proportioned wood fired cooking stove that provides room-filling radiant heat, a graduated temperature hob and a generous baking oven.











GRADUATED TEMPERATURE HOTPLATE TECHNOLOGY Additional heat control to advance your cooking options

CLEAR VIEW OF THE FIRE -

and the second s

SIMPLE AIR CONTROL

32 LTR OVEN Reaches cooking temperature within 30 minutes of lighting Using the same principles as our best-selling Ironheart, offering a clear view of the flames through the large glass door to the firebox, the wood fired **BAKEHEART** provides ample heat to keep a cottage kitchen warm and toasty.



MAKE IT THE HEART OF YOUR HOME







This charming and compact wood fired cooking stove is the perfect heating solution for a bijou country cottage or backcountry bothy.

POWERFUL 5KW HEAT OUTPUT

AVAILABLE AS A Domestic hot Water Boiler

LIVE OFF THE GRID: No mains required

111

-9

J

0

ESSE



SPECTACULAR CULINARY VERSATILITY

ROOM-FILLING RADIANCE HEATS THE WHOLE KITCHEN

DESICN DCON CAST IRON CONSTRUCTION CLASSIC LINES ENDURING BEAUTY

Designed to accommodate dry, seasoned logs of up to 400mm (15inch) length the Warmheart can be installed pretty much anywhere to provide a reliable, 'off-grid' source of heat over extended periods – no mains services required.

Whether it's providing heat and hot water in a remote mountain hut or chargrilled T-bones after a day's fishing on the lake, the Warmheart can be counted on to deliver consistent heat and sustenance, wherever and whenever you need it.

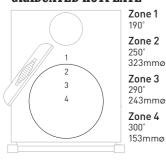
While our standard range cookers are designed to contain heat, the **WARMHEART** also incorporates convection panels that radiate warmth out into the room – just like a wood-burning stove.


The Warmheart provides ample heat to keep things warm and toasty while a casserole bubbles away on the hob or a couple of steaks sizzle in the firebox.

ESSE's unique heat transfer stove technology efficiently channels heat from the firebox into the graduated temperature hob, bringing it up to cooking temperature within just a few minutes of lighting.

Combine with a domestic boiler and the 5kW Warmheart will also provide hot water while the hob can be used to boil a kettle, cook a casserole or griddle a steak.

GRADUATED HOTPLATE



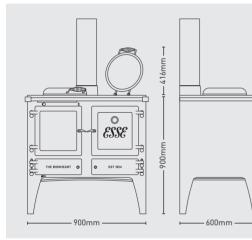




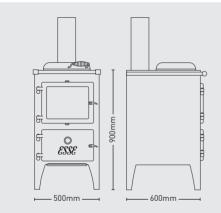


TECHNICAL Specifications

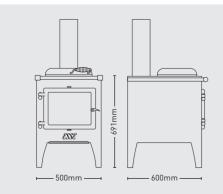
IRONHEART



BAKEHEART



WARMHEART



Energy rating	А	
Max efficiency %	81.8%	
Heat output	9.7kW	
Weight	370kg	
OVEN CAPACITY	47.8 litres	
W: 320mm H: 340mm D: 440mm		
Firebox can accommodate up to	500mm logs	
Hotplate capacity	Up to 6 pan	
CO emissions correct to 13% O2	0.27	

Energy rating	A
Efficiency	77%
Heat output	5kW
Weight	195kg
OVEN CAPACITY	32 litres
W: 350mm H: 200mm D: 450mm	
Graduated temperature hotplate	190-300°C
Firebox can accommodate up to	400mm logs

150mm (6inch)
No*
Yes
Yes
ns Yes
op: 500mm

Flue pipe diameter

Ecodesign ready

Required additional room vent

Suitable for continuous burning

Optional hot water boiler model

Pre-heated secondary airwash

CLEARANCE TO COMBUSTIBLES

Approved for use on decorative hearths

From Sides: 300mm; Rear: 500mm; Top: 500mm

Log burning firebox grate

Energy rating	А	
Efficiency	77%	
Heat output	5kW	
Weight	155kg	
Graduated temperature hotplate	190-300°C	
Firebox can accommodate up to	400mm logs	
Flue pipe diameter	150mm (6inch)	

Required additional room vent	No*
Optional hot water boiler model	Yes
Single air control	Yes
Approved for use on decorative hearths	Yes
CLEARANCE TO COMBUSTIBLES	
From Sides: 350mm; Rear: 400mm; Top: 500mm	
Ecodesign ready	

For more information on the ESSE Ironheart range, please visit esse.com/the-ironheart-range or call us on 01282 813235.

150mm (6inch) 57mmø (2.25inch)


Optional

Yes

Yes

Yes

Yes





REFINED INTO THE CLASSIC IRONHEART FAMILY



Contact us

Got a question for us here at ESSE? Please do get in touch.

01282 813235 enquiries@esse.com esse.com

